SIARAN MEDIA

Media Release

INDEKS HARGA PENGGUNA

Consumer Price Index

(Jan 2015=100)

JUN 2024

JUNE 2024

Jabatan Perancangan Ekonomi dan Statistik
Kementerian Kewangan dan Ekonomi
Negara Brunei Darussalam

Department of Economic Planning and Statistics
Ministry of Finance and Economy
Brunei Darussalam

Laman sesawang: deps.mofe.gov.bn
E-mel: info.statistics@jpes.gov.bn
Instagram: @statistics.jpes

جابتن ڤرانچڠن ايکونومي دان ستاتيستيک
JABATAN PERANCANGAN EKONOMI DAN STATISTIK
KEMENTERIAN KEWANGAN DAN EKONOMI
BRUNEI DARUSSALAM

INDEKS HARGA PENGGUNA

JUN 2024

Tahun-ke-Tahun

JUN 24 / JUN 23

▼ 0.3%

Bulan-ke-Bulan

JUN 24 / MEI 24

▲ 0.1%

Tahun-ke-Tahun

Bulan-ke-Bulan

Tahun Asas (Jan 2015=100)

Bakul barangan dan perkhidmatan IHP yang bernilai **BND100.00** pada bulan **Januari 2015** kini bernilai **BND106.61** pada bulan **Jun 2024**

Penyumbang Utama
Tahun-ke-Tahun

Makanan dan Minuman Ringan ▲ 1.2%

Minuman Ringan

▲ 9.9%

Makanan



▲ 0.05%

Bukan Makanan ▼ 0.7%

Perhubungan

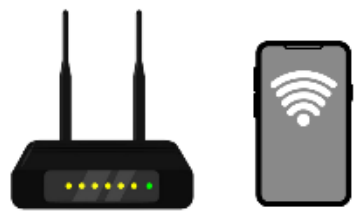

▼ 2.8%

Pengangkutan

▼ 1.3%

Perumahan, Air, Elektrik, Gas dan Bahan Api Lain

▼ 1.1%

Nota

- IHP mengukur perubahan harga purata bakul barangan dan perkhidmatan yang dibayar oleh isirumah pada tempoh yang tertentu.
- Perubahan bulan-ke-bulan bermaksud perbandingan harga dengan bulan sebelumnya.
- Perubahan tahun-ke-tahun bermaksud perbandingan harga dengan tahun sebelumnya.

SIARAN MEDIA
JABATAN PERANCANGAN EKONOMI DAN STATISTIK
KEMENTERIAN KEWANGAN DAN EKONOMI

INDEKS HARGA PENGGUNA
JUN 2024
NEGARA BRUNEI DARUSSALAM

TAJUK UTAMA:
INDEKS HARGA PENGGUNA MENURUN 0.3 PERATUS BAGI BULAN JUN 2024

1. Bagi bulan Jun 2024, Indeks Harga Pengguna (IHP) menunjukkan penurunan sebanyak 0.3 peratus berbanding bulan Jun 2023. Ini adalah didorong oleh penurunan bagi indeks Bukan Makanan sebanyak 0.7 peratus. Manakala, indeks Makanan dan Minuman Ringan meningkat sebanyak 1.2 peratus.

2. Penurunan bagi indeks Bukan Makanan adalah terutamanya disebabkan oleh harga-harga Perhubungan (2.8 peratus), khususnya perkhidmatan internet; dan Pengangkutan (1.3 peratus), berikutan penurunan bagi harga kenderaan dan tiket penerbangan.

3. Sementara itu, peningkatan bagi indeks Makanan dan Minuman Ringan adalah didorong oleh kenaikan harga Minuman Ringan (9.9 peratus) khususnya minuman yang sedia untuk diminum; dan harga Susu, Produk Tenusu dan Telur (2.0 peratus).

4. Berbanding bulan Mei 2024, IHP Jun 2024 menunjukkan peningkatan sebanyak 0.1 peratus, berikutan peningkatan bagi indeks Bukan Makanan sebanyak 0.2 peratus. Manakala, indeks Makanan dan Minuman Ringan pula menurun sebanyak 0.4 peratus.

5. Peningkatan indeks Bukan Makanan adalah terutamanya disumbangkan oleh harga Pengangkutan (0.7 peratus); dan Rekreasi dan Kebudayaan (0.6 peratus). Manakala, peningkatan indeks Makanan dan Minuman Ringan adalah terutamanya disumbangkan oleh Ikan dan Makanan Laut (1.0 peratus); dan Daging (0.5 peratus).

6. IHP mengukur perubahan harga bakul barangan dan perkhidmatan yang dibayar oleh pengguna dalam satu tempoh masa yang ditetapkan dan dikumpulkan setiap bulan. Senarai barangan dan perkhidmatan dalam IHP adalah berdasarkan maklumat perbelanjaan purata sebuah keluarga yang diperolehi melalui Kajian Perbelanjaan Keluarga. Laporan penuh IHP bagi bulan Jun 2024 boleh didapati di laman sesawang JPES melalui https://deps.mofe.gov.bn.

Website: deps.mofe.gov.bn
Email: info.statistics@jpes.gov.bn
Instagram: @statistics.jpes

جباتن ڤرانچڠن ايکونومي دان ستاتيستيک
DEPARTMENT OF ECONOMIC PLANNING AND STATISTICS
MINISTRY OF FINANCE AND ECONOMY
BRUNEI DARUSSALAM

CONSUMER PRICE INDEX

JUNE 2024

Year-on-Year

JUNE 24
JUNE 23
▼ 0.3%

Month-on-Month

JUNE 24
MAY 24
▲ 0.1%

Year-on-Year

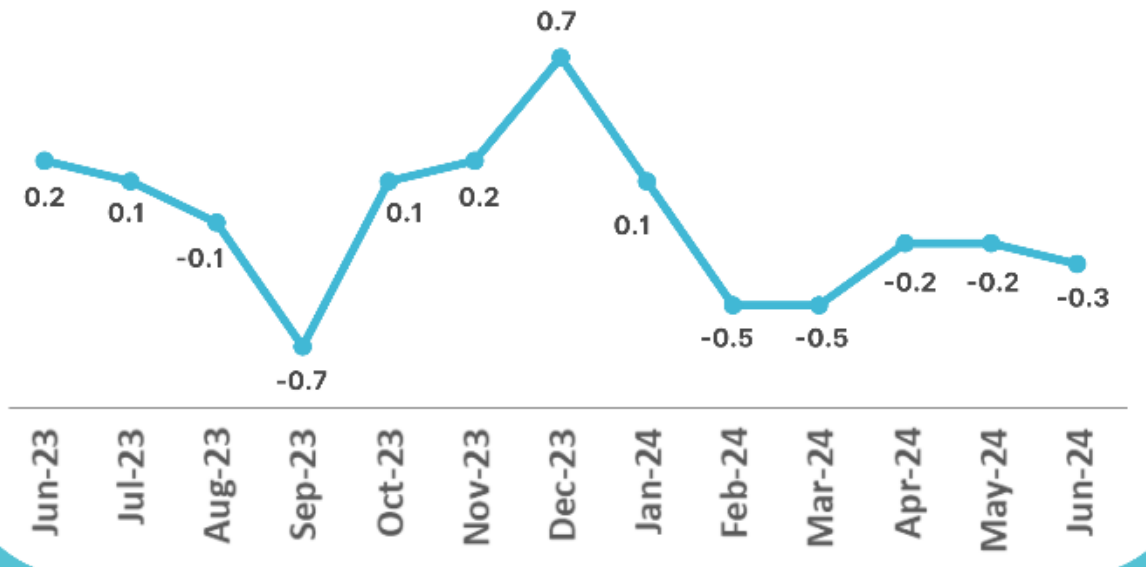

Month-on-Month

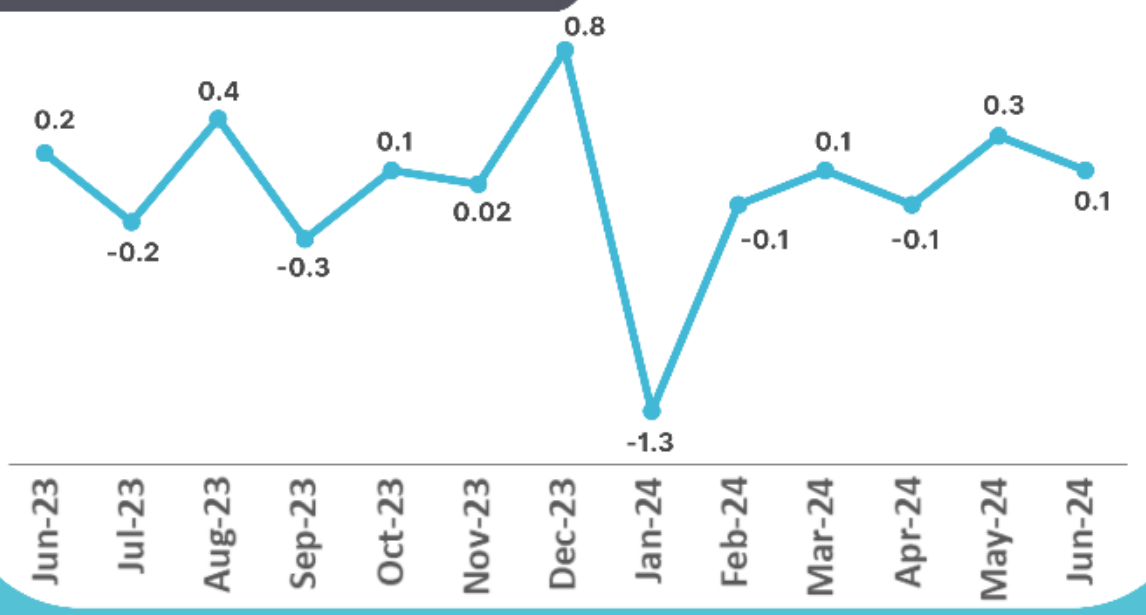

Base Year (Jan 2015=100)

The same CPI basket of goods and services worth **BND100.00** in **January 2015** is now worth **BND106.61** in **June 2024**

Main Contributors
Year-on-Year

Food and Non-Alcoholic Beverages ▲ 1.2%

Non-Alcoholic Beverages ▲ 9.9%

Food ▲ 0.05%

Non-Food ▼ 0.7%

Communication ▼ 2.8%

Transport ▼ 1.3%

Housing, Water, Electricity, Gas and Other Fuels ▼ 1.1%

Notes

- CPI measures the average change of prices of a fixed basket of goods and services paid by households in a certain period of time.
- Month-on-month means to compare prices with the previous month.
- Year-on-year means to compare prices with the same month in the previous year.

MEDIA RELEASE
DEPARTMENT OF ECONOMIC PLANNING AND STATISTICS
MINISTRY OF FINANCE AND ECONOMY

CONSUMER PRICE INDEX
JUNE 2024
BRUNEI DARUSSALAM

MAIN HEADLINE:
CONSUMER PRICE INDEX DECREASED BY 0.3 PER CENT IN JUNE 2024

1. *In June 2024, the Consumer Price Index (CPI) registered a decrease of 0.3 per cent compared to June 2023. This was driven by a 0.7 per cent decrease in the Non-Food index. Meanwhile, the Food and Non-Alcoholic Beverages index recorded an increase of 1.2 per cent.*

2. *The decrease in the Non-Food index was driven by lower prices of internet services in the Communication category (2.8 per cent) and motor car and air fare prices in the Transport category (1.3 per cent).*

3. *Meanwhile, an increase in the Food and Non-Alcoholic Beverages index was attributed to the rise in the prices of Non-Alcoholic Beverages (9.9 per cent), particularly ready-to-consume drinks; and Milk, Dairy Products and Eggs (2.0 per cent).*

4. *Compared to May 2024, the CPI in June 2024 increased by 0.1 per cent, following an increase in the Non-Food index by 0.2 per cent. Meanwhile, the Food and Non-Alcoholic Beverages index decreased by 0.4 per cent.*

5. *The Non-Food index increased mainly due to the prices of Transport (0.7 per cent); and Recreation and Culture (0.6 per cent). Meanwhile, the decrease in the Food and Non-Alcoholic Beverages index was mainly contributed by Fish and Seafood (1.0 per cent); and Meat (0.5 per cent).*

6. *The CPI is a measure of price changes of basket of goods and services paid by the consumer in a specified period and compiled on a monthly basis. The list of goods and services in the CPI is based on the average expenditure per household from the Household Expenditure Survey (HES). The CPI full report for June 2024 is available from the DEPS website at https://deps.mofe.gov.bn.*