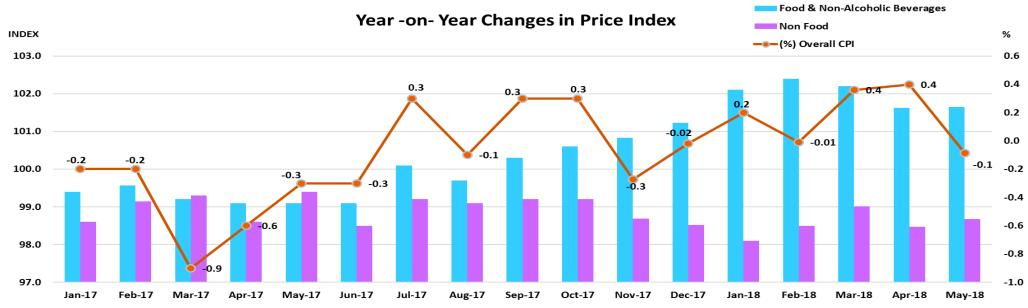
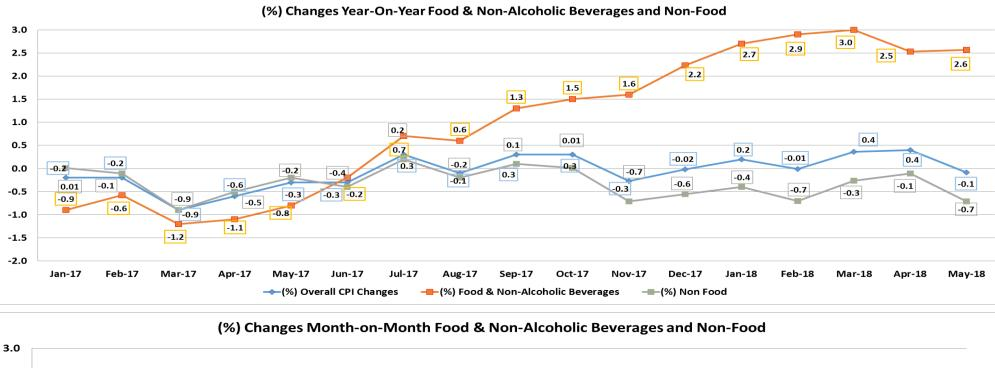
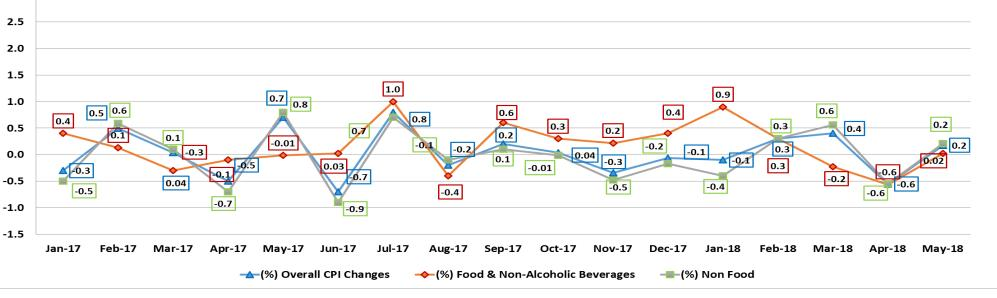
CONSUMER PRICE INDEX (CPI) BASE YEAR (JAN 2010 = 100), MAY 2018



(%) Changes Year-on-Year, Month-on-Month and Period-on-Period For May 2018





Divisions	Weights	Year-on-Year	Month-on-Month	Period-on-Period
Overall CPI	10,000	-0.1	1 0.2	1 0.2
Food & Non-Alcoholic Beverages	1,911	1 2.6	1 0.02	1 2.7
Clothing & Footwear	424	-6.5	-2.1	-5.5
Housing , Water, Electricity, Gas & Other Fuels	1,114	-0.7	-	-0.4
Furnishings, Household Equipment & Routine Household Maintenance	1,101	-1.2	-0.03	-0.9
Health	132	1 0.6	0.3	0.5
Transport	1,883	-0.9	1.1	-0.4
Communication	601	1.9	-0.1	1 .1
Recreation & Culture	913	-0.5	1 0.9	-1.2
Education	390	1.8	-	1.9
Restaurants & Hotels	885	1 0.2	1 0.03	1 0.5
Miscellaneous Goods & Services	646	-0.7	-0.5	-0.2



ان ایکونوی Prime Minister's Offic