CONSUMER PRICE INDEX (CPI) BASE YEAR (JAN 2010 = 100), JULY 2018

0.5

0.0

-0.5

-1.0

-1.5

-0.3

-0.5

0.1

0.04

-0.3

-0.7

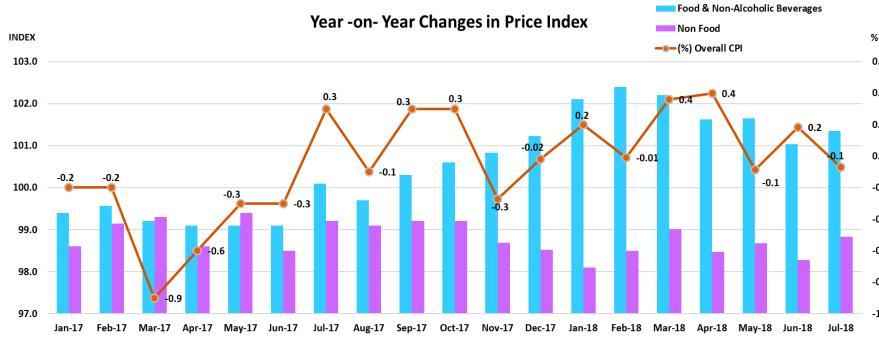
-0.01

0.03

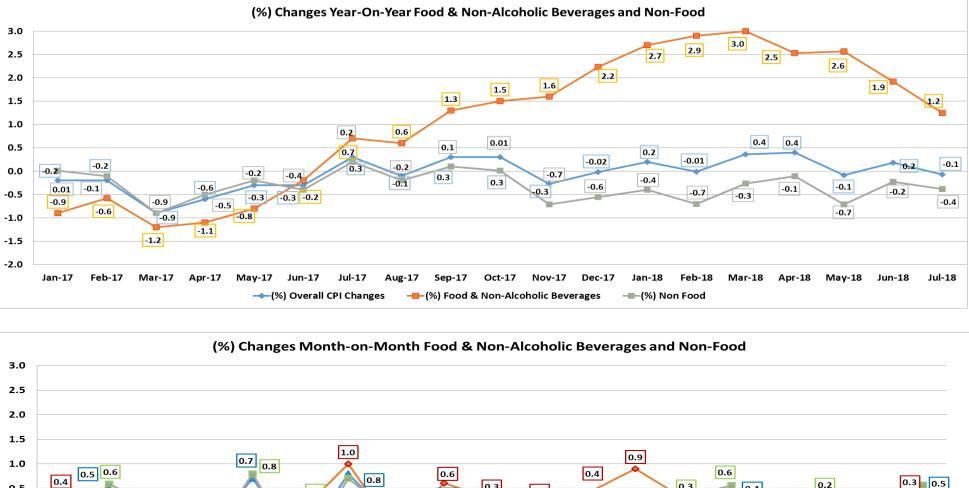
-0.7

-0.9

(%) Overall CPI Changes



(%) Changes Year-on-Year, Month-on-Month and Period-on-Period For July 2018



0.3

-0.01

0.2

0.1

-0,1

-0.2

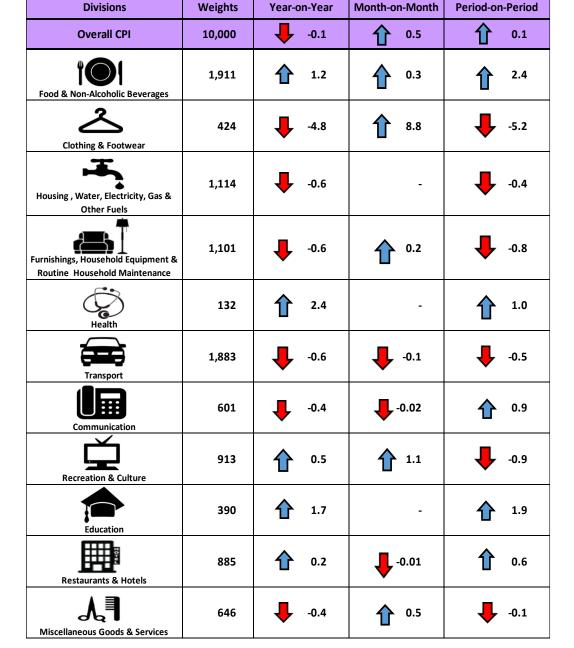
-0.4

0.2

-0.5

0.04-0.3

-0.2





ن مکاحبوان ایکونوی Department of Economic Planning

- 0.6
- 0.4
- 0.2
- 0.0
- -0.2
- -0.4
- -0.6
- -0.8
- -1.0

